# Shout

Shout is your new Web-to-print portal that is built to provide your customers with customisable point of sale marketing materials for their business.

# Contents

S	hout	1
	Accessing the site	2
	New accounts	
	Navigating the site	
	Drafts	
	Ordering static content downloads	
	Ordering variable content downloads	
	Ordering products to be manufactured and delivered	

# Accessing the site

Is determined by the customers requirements but generally will look something like this:

# https://shout.finsbury.com.au/[customername]

The login page will also vary depending on the customer's site requirements. Standard features will include a login section that looks like this:

	Already a membe	er?
	Sign In to Your Acco	punt
Email:		
Ernan.		78
Password:		1
Forgot your pa	ssword?	
	SIGN IN	

New to our store?	
CREATE AN ACCOUNT	

### **New accounts**

Click on the **Create an account** link below the **New to our store** heading. You'll need to fill in your details into the form that pops up:

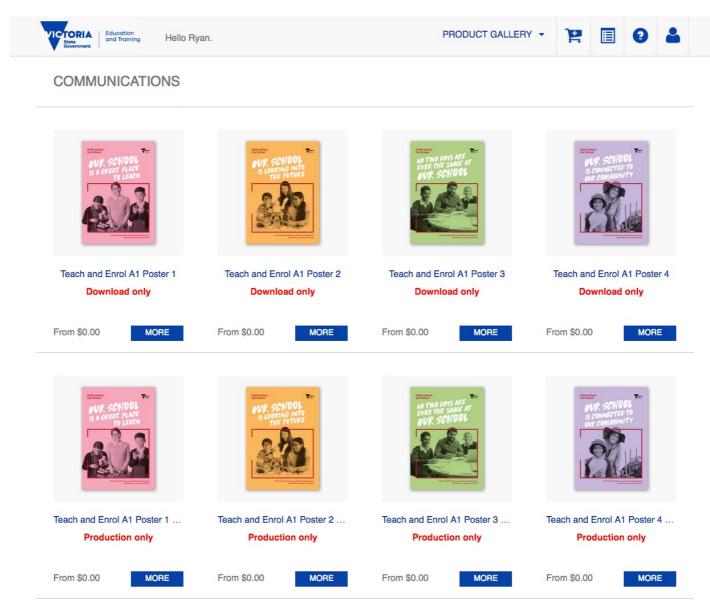
N	lew to our store?	
First Name:*	John	È
Last Name:	Citizen	
Email:*	jcitizen@edumail.vic.	gov.au
Password:* 🤥	•••••	P
Confirm Password:*	•••••	Ð
Type the charac	Exters you see in the im	nage above:

You'll receive an email to activate your account.

Once activated, you'll be able to login by entering your email address and password in the **Already a member** section on the login page:

# Navigating the site

Once you've logged in, you'll see the Home page. The layout will vary depending on the design of the site, but may be similar to the example. There is a navigation panel at the top which includes a user admin link, a drafts link and a cart link.



There are 3 different types of products that you can order: Static content downloads, Variable content downloads and products that will be manufactured and delivered.

# **Drafts**

The system will save any variable orders you were working on, which are accessible via the 'drafts link in the site navigation. You can delete, save or continue your work from this screen

Last Draft Orders 🤪

Delete	Continue	Save	Product Name	Creation Date
×	₽		Teach and Enrol A1 Poster - 1	12/09/2018 09:03:53
×	▶		Teach and Enrol A1 Poster 1	12/09/2018 09:03:44
×	▶		Teach and Enrol A1 Poster - 1	12/09/2018 09:03:27

#### Saved Draft Orders

Delete Continue	Product Name	Description	Creation Date	
No records to display.				

# **Ordering static content downloads**

As there is no variable content in a static product a user can just add the item to their cart by following the order procedure: click on 'More' and then 'add to cart'

<text><section-header><text></text></section-header></text>
Teach and Enrol A1 Poster 1
Download only
From \$0.00 MORE

# Ordering variable content downloads

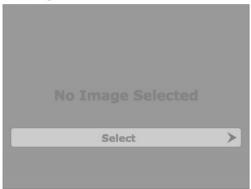
For variable content downloads, click the **More** button below the product.




Fill in any variable content fields on the Customise tab. You can click on Refresh preview to see how the content you are filling in will change the final product. In the example below, you can add a logo by uploading it via the image editor.



#### School Logo





BACK

NEXT

Once you are happy with the product, click on the **Next** button. You can click on **Proof** to see a low-resolution proof of your artwork. Click **Add to Cart once you're happy with the artwork**.

Stralize Customize		
Total Quantity: Total Delivery Price:	1 Item Will be calcula	ated during checkout 🤣
Price(ex GST):	\$0.00	AUD
	oof is approved	*
BACK		

### Click on Checkout to finalise your order

### SHOPPING CART ITEMS - TO CHECK OUT NOW

	Name	Units	Price
× 99	Teach and Enrol A1 Poster - 4 Edit	Total: 1 Item	\$0.00 AUD

Shopping cart text

Subtotal		-
CONTINUE SHOPPING	CHECKOUT	

Enter in a billing address, which the system will then reuse for future orders.

### As the product is a download only item, select **use billing address** for the shipping options.

Address Details > Payment & Submission

#### **BILLING ADDRESS**

Billing Address Testing	• 🖪 ADD	
Selected address		
John Citizen	/ Edit	
Optus		
1 Lyonpark Rd		
Macquarie Park, Australia	an Capital Territory	2113
Australia		

#### SHIPPING

Select Shipping Address

Use billing Address

O Select from My Shipping Addresses

#### Order Items

Name	No. of Units
Teach and Enrol A1 Poster - 4	1 Item
Service	
Shipping Provided •	

< BACK

NEXT >

#### Click Checkout to complete

Address Details > > Payment & Submission

#### **ORDERED ITEMS**

	Name	Units	Price	
R	Teach and Enrol A1 Poster - 4	Total: 1 Item	\$0.00 AUD	
			Goods and services tax	\$0.00

(GST):

Total:

AUD

-

< BACK CHECKOUT			
You will receive an order number.			
	Your order has been receiv Order number: 880521	ed successfully.	
	order confirmation text		
	PRINT ORDER DETAILS	CONTINUE SHOPPING	

You will then receive an email notifying you that the system has received your order.

Within about 5 minutes, you will receive a second email that will include a link to immediately download your high-resolution customised artwork.

You are able to download the same piece of artwork again by clicking on user > account > Order History.

Click on your order number and then click on the download icon next to your product.

You can retrieve old orders at any time as long as the template is still available in the system

#### Ordering products to be manufactured and delivered

The last type of product you can order is a product that is to be manufactured and delivered.

The process is the same as ordering a Editable or Non Editable content download, except that you need to specify a shipping address during the Checkout. Click on **Set Shipping Address** and provide your delivery address details. Then click **Submit**. Then click **Next**.

Address Details > Payment & Submission

#### **BILLING ADDRESS**

Billing Address Testing	• 🗎 ADD	
Selected address		
John Citizen	/ Edit	
Optus		
1 Lyonpark Rd		
Macquarie Park, Australia	an Capital Territory	2113
Australia		

#### SHIPPING

Select	Shipping	Address
--------	----------	---------

<ul> <li>Use billing Add</li> <li>Select from My</li> </ul>	ress Shipping Addresses
test delivery site	• 🖹 ADD
Selected address	
John Citizen	/ Edit
6B, 1A Hale Street	
Botany, New South	Wales 2019
Australia	

#### Order Items

Name	No. of Units
Teach and Enrol A1 Poster 4 - Print	2 Items
Service	
Shipping Provided •	

If the client requires payment on the site, you'll need to provide these details on the next screen. There are several options available to customers including Cost Centre, Credit Card and Invoice. This will depend on the clients need. Click **Checkout**.

You'll then receive an order number and an email confirming your order details and payment method. The product you have ordered will be manufactured and dispatched to your shipping address.

Your order has been receiv Order number: 880521	ved successfully.
order confirmation text	
PRINT ORDER DETAILS	CONTINUE SHOPPING

You are able to reorder the same product by going to **user > account > Order History**, click on your order number and then click on the **reorder link**.